

# WREN'S NEST PRIMARY SCHOOL

School Key Policy for 2024-2025

# Science Curriculum Policy

September 2024

#### Teaching of Science at Wren's Nest Primary School

"The important thing is to never stop questioning,"

Albert Einstein.



# 'We are Scientists'



#### Aim

Science is a body of knowledge built up through questioning and experimental testing of ideas. Science is also methodology; a practical way of finding reliable answers to questions we may ask about the world around us. It is about developing pupils' ideas and ways of working that enable them to make sense of the world in which they live through investigation. Throughout the school, the children will be developing scientific skills that will lead to their work as scientists, planning and undertaking scientific investigations.

Through the teaching of Science, we would like to:

- Prepare our pupils for life in an increasingly scientific and technological world.
- Help our pupils to see the relevance of Science to the world around them, using practical experiences as often as possible.
- ❖ Build on our pupils' natural curiosity about the world around them.
- Develop a scientific approach to answering scientific questions.
- Provide our pupils with an enjoyable experience of Science, so that they will develop a deep and lasting interest and may be motivated to study Science further.

## **Planning**

At Wren's Nest we have developed the Medium Term Planning for each topic in Science for every year group. We continually develop our planning and reflect upon it, editing it according to what works best for our children. Each topic has a selection of tiered vocabulary which will be included in the lessons and displayed on the Science 'Working Wall'. The tiers are:

Tier 1: Simple every day vocabulary the children should be familiar with

Tier 2: Scientific vocabulary the children are less familiar with

| Post | Comment | Post | Post

Tier 3: More sophisticated scientific vocabulary that is usually associated with a particular topic e.g. thermometer, rain gauge, comparison for Year 1 Seasonal Changes.

#### Example

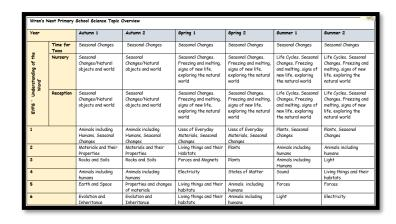
#### Year 1: Seasonal Changes


Key Vocabulary			
Tier 1	Tier 2		Tier 3
Day	Observe	Daylight	Record
Hours	Measure	Year	Data
Night time	Autumn	Seasons	Scientific/scientifically
Month	Winter	Earth	Comparison
Weather	Spring	Event	Patterns
Clothing	Summer	Collect	Explanations
Outside	Gather	Movement	Monitor
Changes	Equipment		Investigate
	Day length		Thermometer
	Rain gauge		Weather Station/Symbol
	Wind direction		Observe
	Weather vane		Measure
	Temperature		Rain Gauge
	Thermometer		Weather Vane
	Rainfall		
	Weather symbol		
		•	

By having a selection of words from each tier added to the displays in the classroom, relevant to each lesson, the children's vocabulary will be continually developed and it also promotes inclusion for children of all abilities.

#### Whole School Topic Overview

A Whole School Topic Overview has been created to show the topics each year group will be teaching and during which term (see appendices). This shows the progression through the school and allows resources to be available when needed.






#### Curriculum Overview

The Curriculum Overview (see appendices) identifies 'why' we teach Science the way we do at Wren's Nest Primary School, 'how' we teach it and 'what' we do to monitor Science so that staff are supported and children have the experiences they need to become successful learners and scientists.


#### Working Scientifically - Science Progression of Skills



The Science Progression of Skills (see appendices) related to Working Scientifically has been created to demonstrate the specific scientific skills which the children will build upon each year. Although some areas of this document are not statutory in the National Curriculum, we have developed the skills and reflected on what elements the children would need to build upon before they can reach them. E.g. Using Scientific Evidence and Secondary Sources of Information is a skill required by the end of Key Stage 2, however, we have started to introduce these skills within EYFS and KS1.

### Topic Progression of Skills

This document has been produced in response to the changes in the 2014 National Curriculum, it shows the progression through each topic throughout the year groups. This document ensures that the teaching and learning in Science is progressive; in line with the National Curriculum and enables teachers to ensure the experiments are not replicated. They are adapted and developed to follow the objectives and are age related.




#### Cross-Curricular Skills and Links

Science pervades every aspect of our lives and where relevant, we have related it to other areas of the curriculum. We will also ensure that pupils realise the positive contribution of various scientists. We will not only emphasise the positive effects of science on the world but also include problems, which some human activities can produce, e.g. global warming. Links are made to other curriculum areas including Literacy, Numeracy, Music et al. The school's Schemas of: Fashion, Food and Technology are also integrated into the children's lessons where applicable.



#### Online Learning Opportunities

Science lessons, activities and experiments have, and will continue to be provided for the children on our school website. This includes lessons which are part of the Online Learning offer and videos showcasing the experiments the children have undertaken in school.





#### Resources

We are continually developing our resources for science teaching. Resources are kept in a central store where there are clearly labelled boxes of equipment for each topic. Situated in the same store are collections of materials and objects of scientific interest, e.g. springs, gears, stones, shells etc. Topic related books are also available to support teaching. The school site is used as an educational resource offering an Outdoor Scientific Learning Environment and greenhouse. Children are encouraged to choose from a range of equipment and are trained in the safe and considerate use of plants and consumable materials. Expensive and less frequently used items are also kept within the central store. Objects which are specific to a single year group may be kept within those class rooms (e.g. Space Resources are stored in Year 5). The Science coordinator is responsible for maintaining this area and ordering any necessary items that have been identified as a need. All staff members have a shared responsibility for collecting and returning necessary items to the correct place to ensure that resources are easy for all staff to access. Perishable resources need to be ordered prior to teaching from the Science Leader. The Science Lead in a Whole School Science cupboard keeps a small number of "vulnerable" resources. Educational visits and visitors are often linked to Science and include opportunities to study: the local environment, both urban and rural/animal and plant life in different habitats/exhibitions of scientific interest. Appropriate health and safety risk assessments are carried out.

#### Displays and Vocabulary

At Wren's Nest every classroom has a Science Display showing the current topic being taught. On the display Tier 1, 2 and 3 vocabulary from the Medium term Planning is added throughout the topic to support the children's learning. This display is a 'Working Wall' and should include examples of the children's work and supportive information. It should be inviting and include physical objects so children develop their scientific enquiry. On each display throughout EYFS to Year 6 the mantra, 'We are Scientists' along with a visual

representation of an actual magnifying glass promotes the children's

understanding that they are 'Scientists'.







#### Marking and Assessment

At Wren's Nest Primary School, because one of our school priorities is to raise standards in reading and writing across the curriculum, the detailed marking in History, Geography, Science and other curricular areas that involve the children writing, will be the same as for English, unless it is inappropriate. For example, categorising activities in Science, where this would more likely require a tick and TA/TAP/TNA. Assessment should be formative and used to inform the teacher of future planning, promote continuity and progression and be based on observation, participation and written/verbal outcomes. Summative assessment includes the input of codes at the end of the Autumn Term and the end of the Summer Term.

#### Health and Safety

All teaching staff are conversant with the school's 'Health and Safety' Policy and relevant regulations and plan accordingly. Teachers follow guidelines and take appropriate precautions. The safe use of equipment and consideration of others is promoted at all times. The "Be Safe!" publication by the Association for Science Education should be used by staff as a point of reference for issues regarding health and safety. A copy of this is held in the Science Co-ordinator's Room in the cupboard labelled, 'Whole School Science'. Teachers are encouraged to use this as an aid. Further details can be found in the 'Health & Safety' School Policy. Children should be made aware of safety issues and, where appropriate, the reasons behind them. Activities which take place away from the school's premises will require a separate risk assessment to be completed.

#### Leadership and Management

The Science Co-ordinator and STEM Ambassador together with the Headteacher, Assistant Headteacher and the wider Senior Leadership Team are responsible for ensuring that the aims of the Science Policy are met. In addition to this, the science co-ordinator should:

- Be enthusiastic about science and demonstrate good practice.
- > Encourage and support staff in the implementation of the curriculum and school approaches to Science teaching.
- > Ensure progression and development throughout the school.
- Monitor the teaching and learning of Science throughout the school.
- > Organise and review all science-based resources, ensuring they are readily available and maintained.
- Support staff by encouraging the sharing of ideas and organising CPD training as appropriate.
- > Promote Science within school through the Association of Science, 'British Science Week' each academic year.

#### Science Vision and Principles Document




There is a clear vision for science that is well established and consistently implemented through principles for teaching and learning which are regularly reviewed by the whole school community. The Science Vision and Principles document has been created to make the purpose of Science at our school, explicit for all stakeholders. It reminds the staff and children what each Science lesson should be like.

# Six Main Types of Enquiry Skills

The Six Main Types of Enquiry Skills have been incorporated into the Medium Term Planning to ensure the children are aware of which enquiry skills they are using. It also enables us to see the coverage throughout each year group, each topic and across the school. The Six Main Types of Enquiry Skills slide is included in each lesson to ensure the children are aware of which skills they are using and it is also on the target slips that are in the children's books as evidence.





## Primary Science Quality Mark GILT Award

During the Summer Term 2022 we were awarded the Primary Science Quality Mark GILT award. This is valid for three years, 2022-2025. This is a nationally recognised award for schools leading in the teaching and learning of Primary Science.

#### Monitoring and Review

The policy is available for all parents from the school office upon request and is also published on the school website. <a href="https://www.wrens-nest.dudley.sch.uk">www.wrens-nest.dudley.sch.uk</a>

#### Review

This policy will be reviewed before the start of each new academic year.

Reviewed on:

Date: September 2024

Review date: September 2025

Primary Science Quality Mark®

**PSQM GILT** 

Valid 2022-2025